

Housing: complete with graphite aluminium frame with die-cast aluminium end caps.

Diffuser: 4 mm frosted and tempered glass, resistant to thermal shock.

Coating: with graphite grey polyester powder, resistant to corrosive and saline environments.

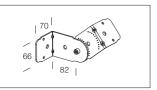
Equipment: snap-lock optic unit secured with safety screws. Fibreglass nylon cable gland \emptyset $^{1}/_{2}$ gas thread.

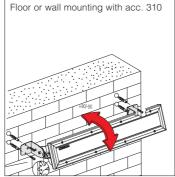


ACCESSORIES

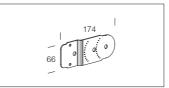
acc. 310 adjustable connection stainless steel 993923-00

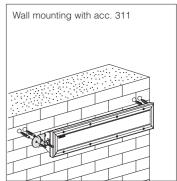
To install Sicura on walls/floors. It can be adjusted and tilted. **2 per pack.**



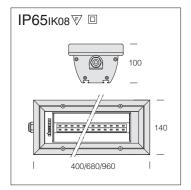


acc. 311 bracket				
stainless steel	993922-00			
To install Sicura permanently on walls/ floors. 2 per pack.				



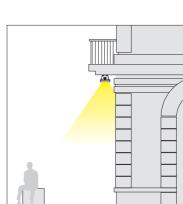






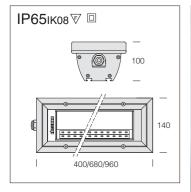
Reflector: symmetrical in high-gloss anodised aluminium.







1768 Sicura LED - wide beam								
		CLD CTL				LED (Ta=25°C)		
wattage	colour	weight	L	code	W tot	Kelvin - ølm - Ra		
LED white	graphite	3.00	400	414245-00	12,5W	4000K -1400lm - Ra 80		
LED white	graphite	3.50	680	414246-00	25W	4000K - 2800lm - Ra 80		
LED white	graphite	4.00	960	414247-00	37,5W	4000K - 4200lm - Ra 80		



Reflector: symmetrical in high-gloss anodised aluminium.



