





Housing and frame: injection moulded in white polycarbonate, shatterproof and self-extinguishing.

Diffuser: extruded in opal engineering plastic with high thermal transmittance.

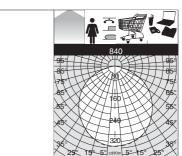
Wiring: rapid wring connection, the fixture does not need to be opened. Designed with plug-socket connection for both the power supply and the 1-10V dimmer.

Power consumption: 36W (LED + driver).

Equipment: LED LG. Risk classification and Photobiological safety: free group. No maintenance.

Energy savings: save over 30% energy compared to T5 lamps.









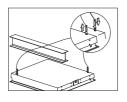








840 LED Panel - DIMM								
CLD CELL-D LED (Ta=25°C)								
wattage/W (520mA)	colour	weight	code	prezzo €	W tot	K - ølm (520mA) - Ra		
LED white	white	2,90	150200-00	244,00	36W	4000K - 3700lm - Ra>80		



acc. 320 safety cord				
998004-00				
Steel safety cord.				













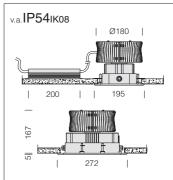








Trial LED - Sistema COB							
CLD CELL LED (Ta=25°C)							
wattage (1500mA)	colour	weight	code	W tot	Kelvin - ølm - Ra		
LED white	white	3.40	220 65412 -00	114W	5000K - 7955lm - Ra 65		
LED white	white	3.40	220 65411 -00	135W	5000K - 8880lm - Ra 65		



Housing: in extruded 6060 aluminium alloy with 1.5 mm thick steel end caps. Frame in die-cast aluminium for recessed mounting on false ceilings with integrated brackets. Screws and washers in AISI 304 stainless steel.

Shield: clear glass, 5 mm thick, resistant to thermal and mechanical stress (UNI-EN-12150-1:2001).

Reflector: in 99.99 pure aluminium, bright-diffuse, 0.5 mm thick, with total reflectance >=93.

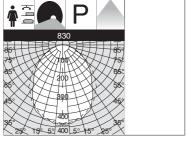








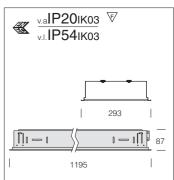








830 - Comfort - recessed - Power LED							
CLD CTL LED							
wattage 116mA	colour	weight	code	W tot	K - ølm 116mA		
LED white	white	5.30	152121-00	52W	4000K - 5470lm		
On request: emergency version.							



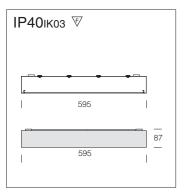
Housing: made of sheet steel. Diffuser: in frosted plexiglass.

Supplied without brackets: for contact mounting directly on the cross T structure. When not contact mounted.

24	

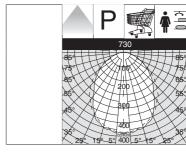
acc. 901 adjustable bracket						
galvanized	998026-00					
In zinc plat used when mounted.	ed steel. 4-pc set to be the fixture is not contact					





Housing: made of sheet steel. **Diffuser:** in frosted plexiglass.





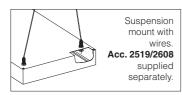










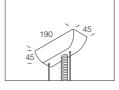


730 - Comfort - ceiling fixture - Power LED								
CLD CTL LED (Ta=25°C)								
wattage 116mA	colour	weight	code	W tot	K - ølm 116mA			
LED white	white	6.80	142122-00	52W	4000K - 5470lm			
On request: emergency version.								

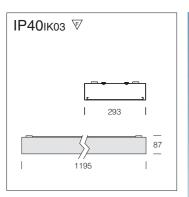


acc. 2519 powered suspension						
m. silver	993909-00					
1.75 m long v	supplied with steel wire, with millimetric adjustment cable. Max load 20 kg.					

5 poles.

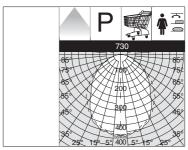


acc. 2608 electrified suspension						
white 994617-00						
steel wire	rer and steel brackets. With Ø1,5mm; L=1,5m - 30Kg, and					



Housing: made of sheet steel. **Diffuser:** in frosted plexiglass.

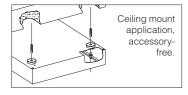












730 - Comfort - ceiling fixture - Power LED							
	CLD CTL LED (Ta=25°C)						
wattage 116mA	colour	weight	code	W tot	K - 116mA		
LED white	white	7.90	142121-00	52W	4000K - 5470lm		
On request: emergency version.							

